

TOOLING FOR PUNCH PRESSES



MULTIMATRIX

INDEX

COMPANY PRO	DFILE	
OUR PRODUCTS	S	
Multimatrix: I	ROTATION SYSTEMS	
MULTIMATRIX V	VITH FIXED HEAD	
MULTIMATRIX V	VITH ROTATING HEAD	
PROGRAMMIN	G AND USE SUGGESTIONS	
MULTIMATRIX: F	ROTATING SERIES AND TOOLS	
	MultiMATRIX 4B R MMX	1
	MultiMATRIX 6/24 R MMX	1
	MultiMATRIX 6/24-6 E-MMX	1
	MultiMATRIX 10/18 R MMX	1
	MultiMATRIX 8/16 R MMX	1
MULTIMATRIX: F	FIXED SERIES AND TOOLS	2
	MultiMATRIX 4B F MMX	2
	MultiMATRIX 6/24 F MMX	2
	MultiMATRIX 10/18 F MMX	2
MULTIMATRIX: I	MULTITOOLS WITH PUNCH HOLDERS	2
	MultiMATRIX 2A-2B	3
	MultiMATRIX 6A	3
TOOLS FOR MU	LTITOOL	3
	MultiMT Series 24	3
	MultiMT Series 16	3
	MultiMT Series 8	3
	MultiMT Series XB	3
	MultiMT Series 6/24-6 and 6/24-6 O-AR	3
	MultiMT Series X12,7 and X12,7 O-AR	
	Thick Turret B Station - Lubricated	3
	Thick Turret A Station - Lubricated	3
	Thick Turret B Station W90L	3
	Thick Turret A Station W90L	
	MultiW Series 3B	4
	MultiW Series 8/16 and 8/16 N	2
	MultiW Series 20/8 N	2
OPTIONS		2
MULTIMATRIX N	AINTENANCE - GRINDING	4
OPTIONS LEGE	ND	4
GUIDE TO PROI	DUCT CODES - MATRIX CODING	2
	OLS LINK TABLE	4



© 2018

MATRIX Via Ponte d'Oro, 8 • 36015 • Schio • Vicenza • Italy T. +39 0445 67.10.15 • F. +39 0445 67.10.35 www.matrixtools.eu • sales@matrixtools.eu

COMPANY PROFILE

A dynamic team

Matrix' products, the result of our highly qualified technicians' competence which constantly deal with problems connected to production cycles as well as specific customer's requirements.

The customer, a unique partner

Each customer deserves special care, that's why Matrix doesn't simply offer a product but also a specialized consulting service and technical support, in order to reach the high competitive level required by the market.

Punches and dies born to last

The high reliability and life lasting which characterize Matrix' products, are the result of experience, devotion, constant research and use of superior quality raw materials.

Innovative technologies for high performances

Matrix invests on the best technologies: from designing software to the most modern planning techniques, from cutting edge machineries to sophisticated control systems.


Energies oriented to the maximum accuracy

The constant investments in machineries for our production is a must in order to keep the elevate standard level required by processing.









OUR PRODUCTS

Punches

Manufactured in accordance with the most modern techniques and machineries, produced with a unique type of steel (M2), hardened with the first quality heat treatments.

Strippers or sliding guides

Manufactured with steels either resistant to wearing or heavy stress, produced with proper tolerances to guarantee endurance to punches and punching machine turret. All guides are hardened and whenever possible, supplied with proper lubricating grooves.

Dies

Full automatic production and control cycles guarantee to our dies a maximum level standard quality. Manufactured with high performing steels (D2) and hardened with equal value treatments for the best structural tension and endurance, we pay great attention to the dies geometry.

Special tools

The constant demand of special tools specific for particular processing, requires alternative and innovative solutions and reduced delivery times. Each special tool is coded for its reproduction and controlled on all production phases, from designing to testing.









MULTIMATRIX: ROTATION SYSTEMS

TYPE OF MULTIMATRIX

Matrix manufactures two types of multitool which differentiate by the head characteristics. We can supply either tools with rotating head on series R or fixed head on series F.

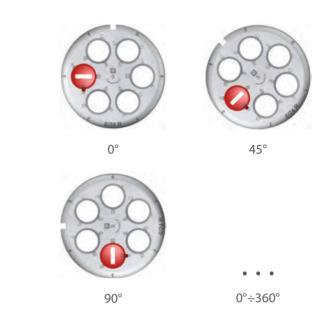
The above mentioned differentiation basically indicates the way of active tool selection between the ones available on the multitool.

TOOL ROTATION (INDEXING)

Rotation of single tool is possible with both types of multitool and gets performed by the multitool rotation itself.

This can be performed by the index station, only on machines provided with these characteristics.

The advantage is considerable since you can use one single tool by rotating it through 360° without using several punches.



MULTIMATRIX WITH FIXED HEAD

TOOL SELECTION

In order to use a MultiMATRIX with fixed head it's necessary that punching machine is equipped with ram (A) conformed in order to hit one tool at a time besides the center of head (B) of the MultiMATRIX.

The ram selects the required tool by rotation.

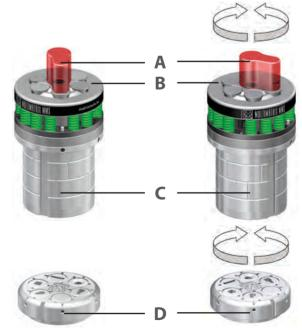


Indexing tool is also possible when it is used a punching machine with index station.

In order to avoid any modification of the active tool selection on multitool with fixed head, the rotation of ram (A) must be equivalent to the multitool overall rotation (parts B, C and D).



Tool selection



Tool indexing

MULTIMATRIX WITH ROTATING HEAD

TOOL SELECTION

On multitool with rotating head the ram (A) can be a normal piston with only vertical movement and without a particular shape.

In this case, the required tool selection is entrusted to some other devices placed inside the head (B).

Selection occurs by the multitool head (B) rotation, compared to its body (C) and this movement can be performed by a gear, pulley system or cam.



Tool selection with pulley or belt

Alternatively, on machines with index station, we can take advantage of this last characteristic.

In this case we can fit a simple system to keep the multitool head (B) fixed (for example by fitting a pneumatic little piston (E) on proper grooves placed on the upper part) while the lower parts (C) and (D) turn thanks to the station movement itself.

To manufacture a punching machine with this second system is more inexpensive since just by rotating the station, either the tool selection or its indexing get carried out.

In order to adapt to specific client's needs, all MultiMATRIX with rotating head can be supplied with customized head upper part (B).




Tool selection with rotating station

TOOL ROTATION (INDEXING)

Tool indexing is also possible when we use a punching machine with index station.

On a multitool with rotating head, its overall rotation (parts B, C and D) is sufficient to complete the operation since the selection of active tool doesn't get modified.



Tool indexing

PROGRAMMING AND USE SUGGESTIONS

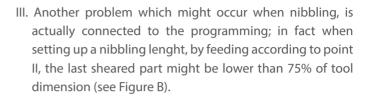
The choice how to punch, to nibble, to feed and to round off is free during programming.

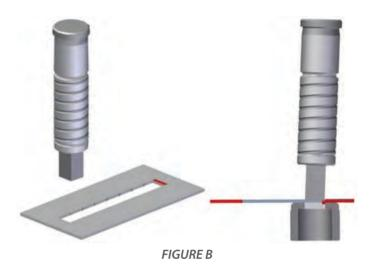
Neverthless, a logical and accurate choice will avoid problems and reduce the working time. The operators' experience will be a great help, but at the beginning we suggest to ask for infomation and help to the machine manufacturer.

Some good rules:

- Do not ever leave any metal scraps on the punching machine working surface (nibbling or round off residuals); they could lay on the cutting area and causing a double thickness.
- II. The easiest way to nibble is with round punches, but being limitative, square or rectangular punches are often used; in this case flat cut is recommended, while if the punch has a special sharpening feeding is compulsory (see Figure A). For nibbling, do not use round punches with special sharpening.

However a correct nibbling is programmed with step equal to 75% of the punch measure (for example: square 10, step 7,5; rectangular 4x20, step 15). In this way, the punch will always work balanced.






On such situation, due to side load, the tool tendes to lean over the sheet, causing the following:

- a) collision of the punch opposite cutting part with the die, in case the clearance is proper for thin thicknesses;
- b) clearance increase on the shearing area which will cause sheet deformation, excessive burrs and tool wearing.

The same problem occurs when we want to shear a sheet edge, like shown on Figure C.



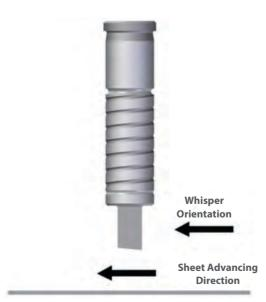


FIGURE A

FIGURE C

PROGRAMMING AND USE SUGGESTIONS

To avoid the above mentioned problem it is recommended to reverse the last two strokes of the nibbling sequence (see Figure D).

In this second case the punch will perform a shearing with the 100% of the cutting area as second-last stroke (endnibbling); afterwards it will be positioned exactly above the centre of the material section which has to be eliminated.




FIGURE D

IV. If the processing requires to perform cluster holes, that means processes which might deform the sheet, it is recommended to make at first a pre-pierce with dimensions equal to 40% of the final hole, while the final hole itself will be performed later on.

This expedient considerably reduces the efforts necessary to obtain the desired result, minimizing the sheet deformations.

V. In order to have a correct punch extraction, when the material thickness increases, please reduce the punching machine speed. This because the metal sheet dragging axle could move before to complete the extraction and shutting the machine in alarm.

Anyhow, keep in mind that shearing and nibbling processes performed by using a multitool, need some tricks required by the machine/multitool structure and according to the forces generated during working phases.

A multitool advantage is to have several tools inside the same guide assembly, selected by rotating the machine ram; but there's also a disadvantage since the force applied to the active punch, acts lengthwise the axle which does not coincide to the multitool one, so this causes a multitool inclination and consequently a minimum punch inclination too.

This situation amplifies once thickness and diamter increase, that is when the force (see arrow 1, Figure E) is enough to cause machine structure bending (see arrow 2, Figure E) worsening therefore the problem.

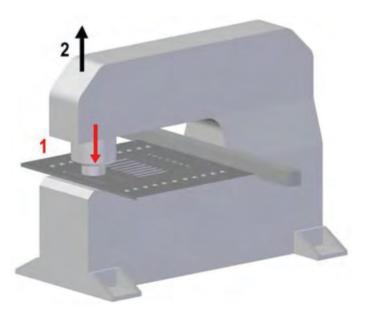


FIGURE E

PROGRAMMING AND USE SUGGESTIONS

LUBRICATION: a must

It is the first rule to apply; being punching a shearing and extrusion processing, the shearing area lubrication is a must to obtain a good result. Lubrication is very important on punching machines and particularly on punching stamps.

When a punch shears the sheet, small quantities of material lays on the punch surface.

A lubricant with proper characteristics creates a barrier between punch and material, reducing significantly either friction or stratification of material on the punch surface, improving therefore the punch life.

If for some reasons lubrication is a problem, Titanium coating on punches could help.

Daily multitool lubrication is obligatory.

The inobservance of this rule will cause an excessive Multitool wearing.

Matrix offers lubricants adapt to different working requirements as well as volatile oils whenever oil residual must be avoided.

CONCLUSIONS

Being the Multitool a precision device, we recommend its use only to trained personnel.

After several hits or however once a year for 8 hours shifts per day, the Multitool needs ordinary maintenance carried out by the manufacturer or qualified personnel.

Periodic replacement of extraction springs sets inside the multitool, might be necessary in case of high thicknesses.

Before proceeding with any action on the multitool, in case of doubts please contact the manufacturer.






MULTIMATRIX: ROTATING SERIES AND TOOLS

Tools codes indicated in our catalogues refer to the corresponding shape and can vary accordingly.

MultiMATRIX 4B R MMX



FAZAAH00 complete upper tool



PATENTED

	4 punch stations with maximum diagonal mm 31,7
	The tools are standard lubricated Thick Turret B Station
	The spring on axis with the selected punch guarantees a high inflexibility that can be compared with the one in the mono tool
	It is specifically designed to prevent signs on the sheet metal
\bigcirc	Maximum thickness on standard working:
	- mm 6 on mild steel - mm 4 on stainless steel
	<i>Warning:</i> These thicknesses could limit both kind and speed of processing
	Quick stripper unlocking
	Total lubrication: inner and external, manual or automatic
	It can be inserted in a normal Thick Turret D Station
	It can be used in punch machine with rotating station (index)
	Customizable upper part according to specific requirements, for several machine models

MULTIMATRIX ROTATING SERIES



OPTIONS AND NOTES





MultiMATRIX 6/24 R MMX



FAAKEF00 complete die holder

PATENTED

0	6 punch stations with maximum
	diagonal mm 24

- The spring on axis with the selected punch guarantees a high inflexibility that can be compared with the one in the mono tool
- It is specifically designed to prevent signs on the sheet metal
- Maximum tonnage on standard working:
 15 Tons

Warning: This tonnage could limit both kind and speed of processing

- Quick stripper unlocking
- Total lubrication: inner and external, manual or automatic
- It can be inserted in a normal Thick Turret D Station
- It can be used in punch machine with rotating station (index)
- Customizable upper part according to specific requirements, for several machine models
- Quick strippers and punches change, without multitool opening
- Octagonal strippers for quick punch orientation with 45° steps
- Dies holder with 3 positioning references for each station
- Several models with different tool orientation are available

MULTIMATRIX ROTATING SERIES





16 🚻 MATRIX

MultiMATRIX 6/24-6 E-MMX



F845AH00 complete upper tool

PATENTED

- 6 punch stations with maximum diagonal mm 24
- The spring on axis with the selected punch guarantees a high inflexibility that can be compared with the one in the mono tool
- Maximum tonnage on standard working:

- 15 Tons

Warning: This tonnage could limit both kind and speed of processing

- Quick stripper unlocking
- Total lubrication: inner and external, manual or automatic
- It can be inserted in a normal Thick Turret D Station
- It can be used in punch machine with rotating station (index)
- Dies holder with 3 positioning references for each station
- It is perfectly compatible with Euromac[®] punching machines



FB64EF00 complete die holder



FB648000 interchangeable pinch for die holder

MULTIMATRIX ROTATING SERIES





Whether registered, trademarks listed in this document are property of their respective companies.

MultiMATRIX 10/18 R MMX



FALNAH00 complete upper tool



FAAJEF00 complete die holder

PATENTED

0	10 punch stations with maximum	
	diagonal mm 18	

- The spring on axis with the selected punch guarantees a high inflexibility that can be compared with the one in the mono tool
- It is specifically designed to prevent signs on the sheet metal
- Maximum tonnage on standard working:
 12 Tons

Warning: This tonnage could limit both kind and speed of processing

- Quick stripper unlocking
- Total lubrication: inner and external, manual or automatic
- It can be inserted in a normal Thick Turret D Station
- It can be used in punch machine with rotating station (index)
- Customizable upper part according to specific requirements, for several machine models
- Quick strippers and punches change, without multitool opening
- Octagonal strippers for quick punch orientation with 45° steps
- Dies holder with 2 positioning references for each station
- Several models with different tool orientation are available

MULTIMATRIX ROTATING SERIES



< 1.7 r

< 4.0

DWP

WN



MultiMATRIX 8/16 R MMX



FAFLAH00 complete upper tool



FAFLEF00 complete die holder

PATENTED

- 8 punch stations with maximum diagonal mm 16
- The spring on axis with the selected punch guarantees a high inflexibility that can be compared with the one in the mono tool
- It is specifically designed to prevent signs on the sheet metal
- Maximum tonnage on standard working:
 10 Tons

Warning: This tonnage could limit both kind and speed of processing

- Quick stripper unlocking
- Total lubrication: inner and external, manual or automatic
- It can be inserted in a normal Thick Turret D Station
- It can be used in punch machine with rotating station (index)
- Customizable upper part according to specific requirements, for several machine models
- It is perfectly compatible with Prima
 Power punching machines

MULTIMATRIX ROTATING SERIES

MultiW Series 8/16 N - MAX $\emptyset \square$ = mm 16,0 Dimensions (mm) Punch: H = 100,5 Ø = 16 Stripper: H = 7,6 Ø = 26,86 (max) Die: H = 17,6 Ø = 25,4 = 25,4 FAFMZZXX shaped punch - Ref. 0° FAFMZZ00 FAN6ZZXX shaped punch - Ref. 0°-45° round punch FAN7ZZXX shaped punch - Ref. 0°-90° FAE34WXX FAE34W00 shaped stripper round stripper FAE32W00



FAE42WXX shaped die

OPTIONS AND NOTES





Whether registered, trademarks listed in this document are property of their respective companies.



22 <mark>Ж</mark> мате	RIX
------------------------	-----

NOTES



MULTIMATRIX: FIXED SERIES AND TOOLS

Tools codes inclusted in our catalogues refer to the corresponding shape and can vary accordingly.

MultiMATRIX 4B F MMX



complete upper tool



F615EF00 complete die holder

PATENTED

4 punch stations with maximum diagonal mm 31,7
The tools are standard lubricated Thick Turret B Station
It is specifically designed to prevent signs on the sheet metal
Maximum thickness on standard working: - mm 6 on mild steel - mm 4 on stainless steel Warning: These thicknesses could limit both kind and speed of processing
Quick stipper unlocking
Total lubrication: inner and external, manual or automatic

 It can be inserted in a normal Thick Turret D Station

MULTIMATRIX FIXED SERIES



OPTIONS AND NOTES





MultiMATRIX 6/24 F MMX



FALMAH00 complete upper tool



FAAIEF00 complete die holder

PATENTED

0	6 punch stations with maximum diagonal mm 24
0	It is specifically designed to prevent signs on the sheet metal
\bigcirc	Maximum tonnage on standard working:
	- 15 Tons
	Warning: This tonnage could limit both kind and speed of processing
0	Quick strippers and ram unlocking
0	Total lubrication: inner and external, manual or automatic
0	It can be inserted in a normal Thick Turret D Station
0	For punching machines with fixed station and rotating ram
0	Quick strippers and punches change, without multitool opening
0	Octagonal strippers for quick punch orientation with 45° steps
0	Dies holder with 3 positioning references for each station

• External springs for easy replacement when maintaining

MULTIMATRIX FIXED SERIES





MultiMATRIX 10/18 F MMX



FALLAH00 complete upper tool



complete die holder

PATENTED

•	10 punch stations with maximum diagonal mm 18
	It is specifically designed to prevent signs on the sheet metal
0	Maximum tonnage on standard working:
	- 12 Tons
	Warning: This tonnage could limit both kind and speed of processing
0	Quick strippers and ram unlocking
0	Total lubrication: inner and external, manual or automatic
•	It can be inserted in a normal Thick Turret D Station
•	For punching machines with fixed station and rotating ram
0	Quick strippers and punches change, without multitool opening
•	Octagonal strippers for quick punch orientation with 45° steps
•	Dies holder with 3 positioning references for each station

• External springs for easy replacement when maintaining

MULTIMATRIX FIXED SERIES







NOTES



MULTIMATRIX: MULTITOOLS WITH PUNCH HOLDERS



Tools codes indicated in our catalogues refer to the corresponding shape and can vary accordingly.

MultiMATRIX 2A-2B



F613AH00 complete upper tool



F613VO00 complete die holder

MULTIMATRIX FIXED SERIES

- Holder for 2 Thick Turret A Stations (maximum tools diagonal mm 12,7) and 2 Thick Turret B Stations (maximum tools diagonal mm 31,7)
- For working thicknesses and technical characteristics refer to specifications of punch holders
- Die holder with 3 positioning references for each station
- It can be inserted in a normal Thick Turret D Station
- For punching machines with fixed station and rotating ram

MultiMATRIX 6A



F612AH00 complete upper tool



F612EF00 complete die holder

MULTIMATRIX FIXED SERIES

Holder for 6 Thick Turret A Stations (maximum tools diagonal mm 12,7)
For working thicknesses and technical characteristics refer to the specifications of punch holders
Die holder with 3 positioning references for each station
It can be inserted in a normal Thick Turret D Station
For punching machines with fixed station and rotating ram

NOTES



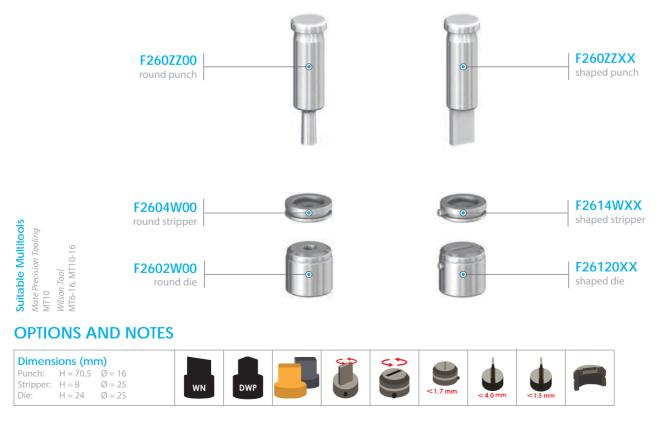
TOOLS FOR MULTITOOLS

Tools codes indicated in our catalogues refer to the corresponding shape and can vary accordingly.

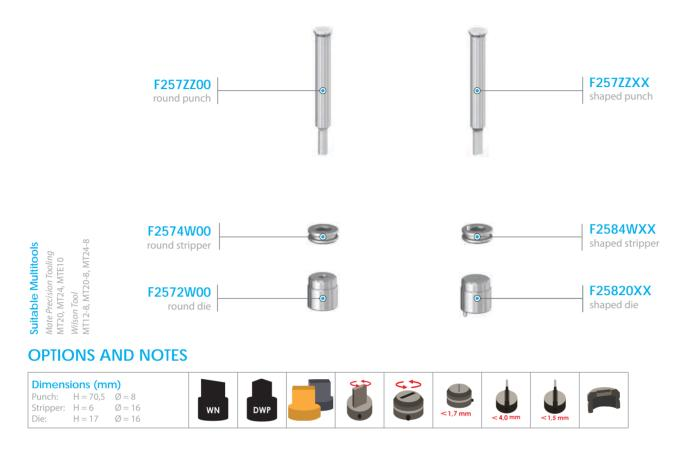
MultiMT Series 24 - MAX Ø Ø = mm 24



MultiMT Series 16 - MAX Ø Ø = mm 16



MultiMT Series 8 - MAX Ø Ø = mm 8











OPTIONS AND NOTES

Dimensions (mm) Punch: H = 100,5 Ø = 31,75 Stripper: H = 11 Ø = 38,11	WN	DWP	WNT	DVS	DWNT	Ű	¢€)				
Die: H = 30,4 Ø = 47,62	WIN	DWF	WINT		DWN	0		<1,7 mm	< 4,0 mm	<1,5 mm	•

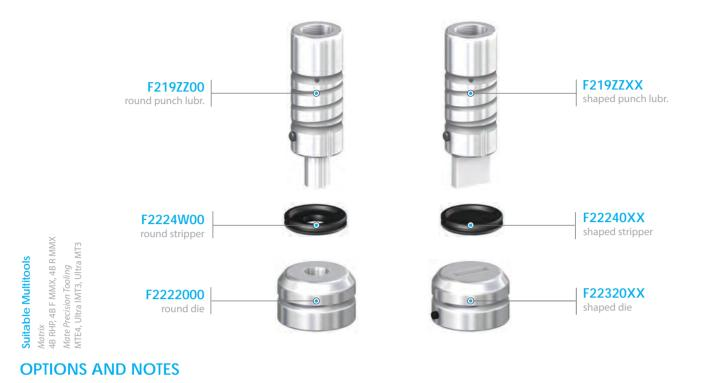
MultiMT Series 6/24-6 and 6/24-6 O-AR - MAX Ø Ø = mm 24







THICK TURRET B Station Lubricated - MAX Ø Ø = mm 31,7



$\begin{array}{|c|c|c|c|c|c|c|c|} \hline \textbf{Dimensions (mm)} \\ Punch: & H = 100,5 & \emptyset = 31,75 \\ Stripper: & H = 6,9 & \emptyset = 38,05 \\ Die: & H = 30,4 & \emptyset = 47,62 \end{array} \quad \hline \textbf{WN} \quad \hline \textbf{WN} \quad \hline \textbf{WN} \quad \hline \textbf{WV} \quad \vec$

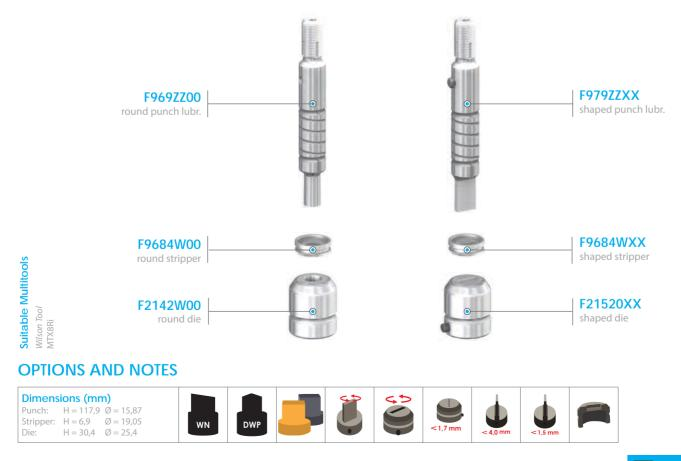
THICK TURRET A Station Lubricated - MAX Ø Ø = mm 12,7



THICK TURRET B Station W90L - MAX Ø Ø = mm 31,7



THICK TURRET A Station W90L - MAX Ø Ø = mm 12,7



MultiW Series 3B - MAX Ø Ø = mm 31,7





MultiW

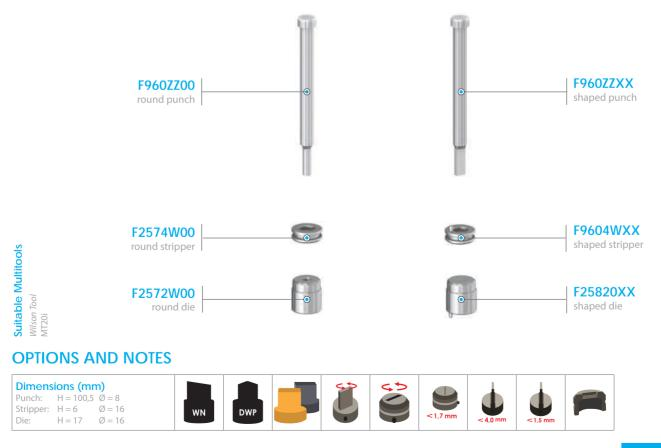
Series 8/16 and 8/16 N - MAX Ø Ø = mm 16



OPTIONS AND NOTES

Dimensions (mm)			6.5	<h></h>				
Punch: $H = 100 Ø = 16 (8/16)$								
Punch: $H = 100,5 \emptyset = 16 (8/16 N)$								
Stripper: H = 7,6 Ø = 26,86 (max)	WN	DWP			<1,7 mm			
Die: H = 17,6 Ø = 25,4						< 4,0 mm	<1,5 mm	

MultiW Series 20/8 N - MAX Ø Ø = mm 8



OPTIONS

SURFACE COATINGS (PVD)

In order to improve working characteristics, the surface of all punches can be coated; this treatment gives the tool surface a considerably greater hardness and selflubrication. MATRIX uses two types of coatings, Type A (Titanium Nitrite) and type B (Titanium-Aluminum Nitrite). The Type A coating is yellow-gold in color,

and provides the punch with a surface

ANTI SLUG

Scrap pulling during the punching process might cause different problems, such as machine downtime or tool damage or indeed damage to the worked piece.

SHEAR SHARPENING

The term Whisper sharpening of punches means the various possible punch geometries , made only on demand. Sharpening benefits are:

- Noise Reduction
- Reduction of vibration and counterstrokes of all machine components
- Slug pulling reduction

hardness which is up to four times higher and an optimal self-lubrication capability with a friction coefficient equal to 0,44. It is recommended for very demanding working processes, without lubrication or with soft materials which are difficult to be pulled, such as copper or aluminum alloys.

Type B coating is grey in color and is an evolution of the previous type which gives a

greater hardness and a better compactness on the tool surface for a longer tool life; this coating withstands higher temperature, slightly lower than 900°. Because of these characteristics, it is recommended in cases of high speed punching machines (500÷1000 strokes per minute) and it's also excellent for STAINLESS STEEL processing.

For this reasons and in order to avoid the problem, our dies are designed with this in mind.

According to clients' needs, Matrix always recommends the most suitable solution when choosing the correct die.

- Tonnage reduction
- Easy pulling

Tools with special sharpening require a deeper penetration on the die, giving a greater loading to the punch holders springs.

The most commonly used sharpenings are the following:

- DVS for shearing tools and high thicknesses
- DWP for balanced loadings and high thicknesses
- DWNT for low thicknesses nibbling processes with big shapes
- WNT for low thicknesses nibbling processes with small shapes
- WN for high thicknesses punching machine very fast and rigid





MAXIMUM DIAGONAL FOR THICK TURRET TOOL TYPE SERIES



* The table shows average coefficients for standard sheet metal. For a specific tonnage calculation it is necessary to know the exact characteristics of the material.

TONNAGE REDUCTION THROUGH DWP SHARPENING

Find here below an illustrative table concerning tonnage reduction, considering DWP shear with standard depth.

Material thickness in mm	1	1,5	2	2,5	3	4	5	6
Reduction factor (R)	0,4	0,5	0,6	0,65	0,75	0,80	0,85	0,90

DIE CLEARANCE EXPRESSED IN PERCENTAGE OF THE MATERIAL THICKNESS

Material	Thick	ness Range	Minimum or Blanking**	Standard	Maximum
Aluminium	Up to	mm 1,4	8%	14%	16%
Copper Brass	From to	mm 1,5 mm 3,0	10%	18%	20%
100÷280 N/mm ²	Over	mm 3,1	12%	20%	24%
	Up to	mm 2,4	15%	18%	20%
MIId steel 281÷580 N/mm ²	From to	mm 2,5 mm 4,4	18%	22%	25%
2011.900 10,1111	Over	mm 4,5	20%	25%	30%
	Up to	mm 1,4	15%	20%	22%
Stainnless steel Over 581 N/mm ²	From to	mm 1,5 mm 2,4	18%	22%	25%
	Over	mm 2,5	20%	25%	28%

When choosing the clearance to be applied, it is also important to refer to the effective cutting resistance and not just to the type of material.

**Blanking: when the scrap in the requested part.

MULTIMATRIX MAINTENANCE

Every precision mechanism requires a proper maintenance to keep its own characteristics and when the equipment is very important for the production line, to do without it, often turns into an economic loss.

To avoid even brief machine stops it is important to consider a preventive maintenance of key equipments.

For these reasons Matrix offers a rapid maintenance service for its MultiMATRIX range.

The standard package includes:

- Complete disassembling and verification of every single element
- Replacement of all compressing springs
- Replacement of all collar screws
- Replacement of the main small metal parts
- Replacement of rubber pins
- Assembling and testing

To minimize the machine stop, the whole process will be carried out within 48 hours from receipt of the Multitool. You can also join an annual programmed maintenance service and decide together with our commercial department the most convenient date to carry it out.

For further information please contact our sales department at: sales@matrixtools.eu

GRINDING: THE IMPORTANCE OF TOOLING MAINTENANCE

Professional grinding and maintenance grant better performances and long lasting tools.

All this can be done by the machine operators using our grinding machines and accessories, for easy and quick operations. Matrix can satisfy all these needs thanks to our machines range, accessories and instructions. Specific documentation available upon request.

The MGM-150A is the innovative Automatic Sharpening Machine that MATRIX offers for all the punching-tool grinding needs. Here below listed the remarkable features that make the MGM-150A unique and functional:

- · Innovative and easy to use
- · Automatic set of the zero-tool
- · Fully automatic grinding cycle (with optional manual mode)
- A specifically designed electronic system automatically adjusts the sharpening parameters (patent pending)
- Sharp milling with high standard CBN and controlled lubrication
- Electronic flow detection of the coolant with automatic cycle stop to guarantee the best sharpening
- Coolant filter system, easily accessible for cleaning and maintenance. The contaminated liquid flows on magnetic pad, three decanting tanks and a final filter before going back in circle free of impurities
- Self-centering four jaws spindle for sharpening of the most common tools (Trumpf, Turret, Multitool, Salvagnini, etc.), no need of adapters
- · Tilting table for Whisper WN or Double Whisper DWP sharpening
- First and unique system for the automatic whisper angle (0-15 °) setting (patent pending)
- Mitsubishi LCD control panel with touch interface for a quick and intuitive managing of all the necessary operations
- · Made in Matrix, Made in Italy



MATRIX SHAPE CODING

A					
A0A	A0B	A0C	A0D	A01	A02
		A → → → → →			
A03	A04	A05	A06	B01	B02
B03	B04	B05	B06	C01	C02
	C B B		< B.	ØA 60.	
C03	C04	C05	C06	C07	C08
				A*	
C09	C10	C11	C12	C13	C14
					As a a
C15	C16	D01	D02	D03	D04
D05	D06	E01	E02	E03	E04
E05	E06	F01	F02	G01	H01
H02	H03	H04	H05	H06	H07
H08	H09	H10	H11	H12	H13

OPTION LEGEND



WN

DVS

DWP Sharpening for balanced loadings and high thicknesses (pag. 46)

WN Sharpening for high thicknesses - very rigid and fast punching machines (pag. 46)

DVS Sharpening for shearing tools and high thicknesses (pag. 46)





DWNT

WNT Sharpening for thin thicknesses - nibbling processes with small shapes (pag. 46)



Surface coatings (PVD) In order to improve working characteristics, the surface of all punches can be coated. 5 extra working days required (pag. 46)



Punches with rotated shapes



Punch guides with rotated shapes

Dies with rotated shapes



Air Blow® Japanese tools style



90 Series® American tools style

The trademarks presented in this catalogue - if registered - are property of their respective companies.

GUIDE TO PRODUCT CODES

MATRIX CODING

CODE B	REAKDOWN								
F 219		219	\ \	WW		XX	.YYY		
TYPE	OF ARTICLE	τοο	LS FAMILIY	TOOLS A	AND OPTIONS	SHAPE		DIM	ENSIONS
Code	Description	Code	Description	Code	Description	Code	Description	Code	Description
F	finished	219	punch B station	00	punch	00	round	000	ø 3 mm
А	purchase	223	die B station	20	die	01	obround	001	ø 3,5 mm
c	blank	236	thick turret D	40	stripper	02	square	002	ø 4 mm
S	untempered	FB11	Jetform C stat.	60	round punch guide	03	rectangle	003	ø 4,5 mm
	blank	250	MultiMatrix	63	die adaptor	A1	A01 special	004	ø 5 mm
Т	tempered	AJ4	Jetform B stat.	68	punch adaptor	B1	B01 special	005	ø 5,5 mm
		F254	Multimt	AF	punch guide	C1	C01 special	006	ø 6 mm
		AAW	Jetform D stat.	EF	die holder	CA	C10 special	007	ø 6,5 mm
		ALP	6/24 R MMX	BO	punch coat. "A"	D1	D01 special	008	ø 7 mm
		311	Trumpf®	LO	DWP punch	E1	E01 special	018	ø 12 mm
		[]	[]	[]	[]	[]	[]	[]	[]



references: 0° , -90° e -225°

Shaped dies with 3 references



Punches with small dim. shapes <1,5 mm < 1.5 mm

Punches with small dim. shapes ≥1,5 mm



Dies with small dim. shapes < 1,7 mm including clearence

Strengthened shaped die for high ticknesses

≥ 1,5 mm < 4,0 mm



Standard external references

Anti slug available on dies with clearence equal to mm 0,13 and over (pag. 46)

NOTES



MULTITOOL-TOOLS LINK TABLE

	MATRIX - MultiMATRIX	(4B
Tooling:	Thick Turret - B Station Standard	See Thick Turret catalog
	MATRIX - MultiMATRIX 4	3 RHP
Tooling:	Thick Turret - B Station Lubricated	Page: 11, 23, 38
	MATRIX - MultiMATRIX 4B	FMMX
Tooling:	Thick Turret - B Station Lubricated	Page: 11, 23, 38
	MATRIX - MultiMATRIX 4B	RMMX
Tooling:	Thick Turret - B Station Lubricated	Page: 11, 23, 38
	MATRIX - MultiMATRIX 2	A-2B
	Thick Turret - A Station	See Thick Turret catalog
Tooling:	Thick Turret - B Station	See Thick Turret catalog
	MATRIX - MultiMATRIX	6A
Tooling:	Thick Turret - A Station	See Thick Turret catalog
2	MATRIX - MultiMATRIX 6	
	MultiMATRIX Series 6/24	Page: 13, 25
Tooling:	MultiMATRIX Series 6/24 AR-N	Page: 13, 25
	MATRIX - MultiMATRIX 6/24	
	MultiMATRIX Series 6/24	Page: 13, 25
Tooling:	MultiMATRIX Series 6/24 AR-N	Page: 13, 25
	MATRIX - MultiMATRIX 6/24	
	MultiMATRIX Series 6/24	Page: 13, 25
Tooling:	MultiMATRIX Series 6/24 AR-N	Page: 13, 25
	MATRIX - MultiMATRIX 6	
	MultiMATRIX Series 6/24	Page: 13, 25
Tooling:	MultiMATRIX Series 6/24 AR-N	Page: 13, 25
	MATRIX - MultiMATRIX 6/	
	Martin - Mattimartin 0/. MultiMATRIX Series 6/24	Page: 13, 25
Tooling:	MultiMATRIX Series 6/24 AR-N	Page: 13, 25
	MATRIX - MultiMATRIX 6	
	MAIRIX - MURIMAIRIX O	Page: 13, 25
Tooling:	MultiMATRIX Series 6/24 MultiMATRIX Series 6/24 AR-N	Page: 13, 25
	MATRIX - MultiMATRIX 6/24	
	MATRIX - MULLIMATRIX 0/24 MultiMATRIX Series 6/24	
Tooling:	MultiMATRIX Series 6/24 MultiMATRIX Series 6/24 AR-N	Page: 13, 25
	MATRIX - MultiMATRIX 6/24	Page: 13, 25
Tooling:	MultiMATRIX Series 6/24	Page: 13, 25
	MultiMATRIX Series 6/24 AR-N	Page: 13, 25
	MATRIX - MultiMATRIX 6/2	
Tooling:	MultiMATRIX Series 6/24	Page: 13, 25
	MultiMATRIX Series 6/24 AR-N	Page: 13, 25
	MATRIX - MultiMATRIX 6/24	
Tooling:	MultiMATRIX Series 6/24	Page: 13, 25
-	MultiMATRIX Series 6/24 AR-N	Page: 13, 25
	MATRIX - MultiMATRIX 6/	
Tooling:	MultiMATRIX Series 6/24	Page: 13, 25
	MultiMATRIX Series 6/24 AR-N	Page: 13, 25

	MATRIX - MultiMATRIX 6/24-6 E-MMX	
- I.	MultiMT Series 6/24-6	Page: 15, 36
Tooling:	MultiMT Series 6/24-6 O-AR	Page: 15, 36
	MATRIX - MultiMATRIX 10/24-C R	
	MultiMATRIX Series 6/24	Page: 13, 25
Tooling:	MultiMATRIX Series 6/24 AR-N	Page: 13, 25
	Thick Turret - C Station	See Thick Turret catalog
	MATRIX - MultiMATRIX 10/18 F MMX	
Tooling:	MultiMATRIX Series 10/18 and 10/18 AR-N	Page: 17, 27
	MATRIX - MultiMATRIX 10/18 FR MMX	
Tooling:	MultiMATRIX Series 10/18 and 10/18 AR-N	Page: 17, 27
	MATRIX - MultiMATRIX 10/18 N	
Tooling:	MultiMATRIX Series 10/18 and 10/18 AR-N	Page: 17, 27
	MATRIX - MultiMATRIX 10/18 NR	
Tooling:	MultiMATRIX Series 10/18 and 10/18 AR-N	Page: 17, 27
	MATRIX - MultiMATRIX 10/18 R	
Tooling:	MultiMATRIX Series 10/18 and 10/18 AR-N	Page: 17, 27
	MATRIX - MultiMATRIX 10/18 R MMX	
Tooling:	MultiMATRIX Series 10/18 and 10/18 AR-N	Page: 17, 27
	MATRIX - MultiMATRIX 10/18 RF MMX	
Tooling:	MultiMATRIX Series 10/18 and 10/18 AR-N	Page: 17, 27
	MATRIX - MultiMATRIX 10/18 RHP	
Tooling:	MultiMATRIX Series 10/18 and 10/18 AR-N	Page: 17, 27
	MATRIX - MultiMATRIX 10/18 RHP-N	
Tooling:	MultiMATRIX Series 10/18 and 10/18 AR-N	Page: 17, 27
	MATRIX - MultiMATRIX 10/18 RN	
Tooling:	MultiMATRIX Series 10/18 and 10/18 AR-N	Page: 17, 27
	MATRIX - MultiMATRIX 8/16 R MMX	
Tooling:	MultiW Series 8/16 N	Page: 19, 41
	MATE PRECISION TOOLING - MT6	
Tooling:	MultiMT Series 24	Page: 34
	MATE PRECISION TOOLING - MT8	
Tooling:	MultiMT Series 24	Page: 34
	MATE PRECISION TOOLING - MT10	
Tooling:	MultiMT Series 16	Page: 34
	MATE PRECISION TOOLING - MT20	
Tooling:	MultiMT Series 8	Page: 35
	MATE PRECISION TOOLING - MT24	
Tooling:	MultiMT Series 8	Page: 35
	MATE PRECISION TOOLING - MTE4	
Tooling:	TThick Turret - B Station Lubricated	Page: 11, 23, 38
	MATE PRECISION TOOLING - MTE6	
Tooling:	MultiMT Series 24	Page: 34
	MATE PRECISION TOOLING - MTE10	
Tooling	MultiMT Series 24	Page: 34
Tooling:	MultiMT Series 8	Page: 35
	MATE PRECISION TOOLING - ULTRA IMT3	
Tooling:	Thick Turret - B Station Lubricated	Page: 11, 23, 38
	MATE PRECISION TOOLING - ULTRA IMT8	
Tooling:	Thick Turret - A Station Lubricated	Page: 38

Tooling:Thick Turret - B Station LubricatedPage: 11, 23, 38MATE PRECISION TOOLING - ULTRA MT8Tooling:Thick Turret - A Station LubricatedPage: 38MATE PRECISION TOOLING - XMTE4Tooling:MultiMT Series XBPage: 36MATE PRECISION TOOLING - XMTE4Tooling:MultiMT Series 6/24-6Page: 15, 36MultiMT Series 6/24-6 ARPage: 15, 36Page: 15, 36MATE PRECISION TOOLING - XMTE6 (Long)MultiMT Series 6/24-6 ARPage: 15, 36MultiMT Series 6/24-6 ARPage: 15, 36MultiMT Series 6/24-6 O-ARPage: 15, 36MultiMT Series 6/24-6 O-ARPage: 37Page: 37MultiMT Series X12,7Page: 37Page: 37MultiMT Series X12,7 O-ARPage: 37Page: 37WILSON TOOL - MT3RiTooling:MultiW Series 3BPage: 40WILSON TOOL - MT3RiTooling:Thick Turret - B Station W90LPage: 39WILSON TOOL - MT6-16Tooling:MultiMT Series 16Page: 34WILSON TOOL - MT6-24Tooling:MultiMT Series 24Page: 34WILSON TOOL - MT8iTooling:MultiW Series 8/16 NPage: 41WILSON TOOL - MT8Ri	
Tooling:Thick Turret - A Station LubricatedPage: 38MATE PRECISION TOOLING - XMTE4Tooling:MultiMT Series XBPage: 36MATE PRECISION TOOLING - XMTE6 (Long)Page: 15, 36Page: 15, 36MultiMT Series 6/24-6 ARPage: 15, 36MultiMT Series 6/24-6 ARPage: 15, 36MultiMT Series 6/24-6 O-ARPage: 15, 36MultiMT Series 6/24-6 O-ARPage: 15, 36MultiMT Series 6/24-6 O-ARPage: 37MultiMT Series X12,7Page: 37Page: 37MultiMT Series X12,7 O-ARPage: 37Page: 37WILSON TOOL - MT3RiTooling:MultiW Series 3BPage: 30VILSON TOOL - MT3RiTooling:Thick Turret - B Station W90LPage: 39WILSON TOOL - MT6-16Tooling:MultiMT Series 24Page: 34WILSON TOOL - MT6-24Tooling:MultiMT Series 24Page: 34WILSON TOOL - MT8iTooling:MultiW Series 24Page: 34	
MATE PRECISION TOOLING - XMTE4Tooling:MultiMT Series XBPage: 36MATE PRECISION TOOLING - XMTE6 (Long)Tooling:MultiMT Series 6/24-6Page: 15, 36MultiMT Series 6/24-6 ARPage: 15, 36MultiMT Series 6/24-6 ARPage: 15, 36MultiMT Series 6/24-6 ARPage: 15, 36MultiMT Series 6/24-6 O-ARPage: 15, 36MultiMT Series 6/24-6 O-ARPage: 37MultiMT Series X12,7Page: 37MultiMT Series X12,7 O-ARPage: 37VILSON TOOL - MT3RiPage: 37Tooling:MultiW Series 3BPage: 40WILSON TOOL - MT3RiTooling:MultiMT Series 16Page: 39Origing:MultiMT Series 16Page: 34Tooling:MultiMT Series 24Page: 34Tooling:MultiMT Series 24Page: 34Tooling:MultiMT Series 24Page: 34Tooling:MultiMT Series 24/16 NPage: 41	
Tooling:MultiMT Series XBPage: 36MATE PRECISION TOOLING - XMTE6 (Long)Tooling:MultiMT Series 6/24-6Page: 15, 36MultiMT Series 6/24-6 ARPage: 15, 36MATE PRECISION TOOLING - XMTE10Mate PRECISION TOOLING - XMTE10Mate Series 6/24-6 ARPage: 15, 36MultiMT Series 6/24-6 O-ARPage: 15, 36MultiMT Series 6/24-6 O-ARPage: 37MultiMT Series X12,7Page: 37MultiMT Series X12,7 O-ARPage: 37MultiMT Series X12,7 O-ARPage: 37MultiMT Series 3BPage: 40WILSON TOOL - MT3RiTooling:MultiW Series 3BWILSON TOOL - MTX3RiTooling:MultiMT Series 16WILSON TOOL - MT6-16Tooling:MultiMT Series 24Page: 34WILSON TOOL - MT6-24Tooling:MultiMT Series 24WILSON TOOL - MT8iTooling:MultiMT Series 8/16 NPage: 41	
MATE PRECISION TOOLING - XMTE6 (Long)Tooling:MultiMT Series 6/24-6Page: 15, 36MultiMT Series 6/24-6 ARPage: 15, 36MATE PRECISION TOOLING - XMTE10Page: 15, 36Page: 15, 36MultiMT Series 6/24-6 O-ARPage: 15, 36MultiMT Series 6/24-6 O-ARPage: 15, 36MultiMT Series 6/24-6 O-ARPage: 37MultiMT Series 5/24-6 O-ARPage: 37MultiMT Series X12,7Page: 37MultiMT Series X12,7 O-ARPage: 37VILSON TOOL - MT3RiPage: 40Tooling:MultiW Series 3BPage: 40WILSON TOOL - MT3RiTooling:MultiMT Series 16Page: 39Origing:MultiMT Series 16Page: 34Tooling:MultiMT Series 24WILSON TOOL - MT6-24Tooling:MultiMT Series 24Page: 34Tooling:MultiMT Series 8/16 NPage: 41	
MultiMT Series 6/24-6Page: 15, 36MultiMT Series 6/24-6 ARPage: 15, 36MATE PRECISION TOOLING - XMTE10Marrie PRECISION TOOLING - XMTE10Marrie PRECISION TOOLING - XMTE10Page: 15, 36MultiMT Series 6/24-6 O-ARPage: 15, 36MultiMT Series 6/24-6 O-ARPage: 15, 36MultiMT Series X12,7Page: 37MultiMT Series X12,7 O-ARPage: 37MultiMT Series X12,7 O-ARPage: 37VILSON TOOL - MT3RiPage: 40Tooling:MultiW Series 3BVILSON TOOL - MTX3RiPage: 39Tooling:MultiMT Series 16VILSON TOOL - MT6-16Page: 34Tooling:MultiMT Series 24MultiMT Series 24Page: 34Tooling:MultiMT Series 24VILSON TOOL - MT6-24Page: 34Tooling:MultiMT Series 24Tooling:MultiMT Series 24Tooling:MultiMT Series 24Page: 31Page: 34	
Tooling:Nutrion of a constraint of a	
MultiMT Series 6/24-6 ARPage: 15, 36MATE PRECISION TOOLING - XMTE10MATE PRECISION TOOLING - XMTE10Page: 15, 36MultiMT Series 6/24-6 O-ARPage: 15, 36MultiMT Series 6/24-6 O-ARPage: 37MultiMT Series 6/24-6 O-ARPage: 37MultiMT Series X12,7Page: 37MultiMT Series X12,7 O-ARPage: 37WILSON TOOL - MT3RiTooling:MultiW Series 3BPage: 40WILSON TOOL - MTX3RiTooling:Tooling:Thick Turret - B Station W90LPage: 39WILSON TOOL - MT6-16WILSON TOOL - MT6-24Tooling:MultiMT Series 16Page: 34WILSON TOOL - MT6-24Tooling:MultiMT Series 24Page: 34WILSON TOOL - MT8iTooling:MultiW Series 8/16 NPage: 41	
MultiMT Series 6/24-6Page: 15, 36MultiMT Series 6/24-6 O-ARPage: 15, 36MultiMT Series 6/24-6 O-ARPage: 37MultiMT Series X12,7Page: 37MultiMT Series X12,7 O-ARPage: 37VULSON TOOL - MT3RiPage: 40Tooling:MultiW Series 3BPage: 40Tooling:Thick Turret - B Station W90LPage: 39Tooling:Thick Turret - B Station W90LPage: 39Tooling:MultiMT Series 16Page: 34Tooling:MultiMT Series 24Page: 34Tooling:MultiMT Series 24Page: 34Tooling:MultiMT Series 24Page: 34Tooling:MultiW Series 8/16 NPage: 41	
MultiMT Series 6/24-6 O-ARPage: 15, 36MultiMT Series X12,7Page: 37MultiMT Series X12,7 O-ARPage: 37WILSON TOOL - MT3RiPage: 37Tooling:MultiW Series 3BPage: 40WILSON TOOL - MTX3RiPage: 40Tooling:Thick Turret - B Station W90LPage: 39VILSON TOOL - MT6-16Page: 39Tooling:MultiMT Series 16Page: 34Tooling:MultiMT Series 24Page: 34Tooling:MultiMT Series 24Page: 34Tooling:MultiMT Series 8/16 NPage: 41	
Tooling:MultiMT Series X12,7Page: 37MultiMT Series X12,7 O-ARPage: 37WILSON TOOL - MT3RiPage: 37Tooling:MultiW Series 3BPage: 40WILSON TOOL - MT3RiTooling:MultiW Series 3BPage: 40WILSON TOOL - MTX3RiTooling:Thick Turret - B Station W90LPage: 39WILSON TOOL - MT6-16Tooling:MultiMT Series 16Page: 34WILSON TOOL - MT6-24Tooling:MultiMT Series 24Page: 34WILSON TOOL - MT8iTooling:MultiW Series 8/16 NPage: 41	
MultiMT Series X12,7Page: 37MultiMT Series X12,7 O-ARPage: 37WILSON TOOL - MT3RiPage: 37Tooling:MultiW Series 3BPage: 40WILSON TOOL - MTX3RiPage: 40Tooling:Thick Turret - B Station W90LPage: 39WILSON TOOL - MT6-16Page: 39Tooling:MultiMT Series 16Page: 34Tooling:MultiMT Series 24Page: 34Tooling:MultiMT Series 24Page: 34Tooling:MultiW Series 8/16 NPage: 41	
WILSON TOOL - MT3RiTooling:MultiW Series 3BPage: 40WILSON TOOL - MTX3RiTooling:Thick Turret - B Station W90LPage: 39WILSON TOOL - MT6-16Tooling:MultiMT Series 16Page: 34WILSON TOOL - MT6-24Tooling:MultiMT Series 24Page: 34WILSON TOOL - MT6-24Tooling:MultiMT Series 24Page: 34WILSON TOOL - MT6-24Tooling:MultiW Series 8/16 NPage: 41	
Tooling:MultiW Series 3BPage: 40WILSON TOOL - MTX3RiTooling:Thick Turret - B Station W90LPage: 39WILSON TOOL - MT6-16Tooling:MultiMT Series 16Page: 34WILSON TOOL - MT6-24Tooling:MultiMT Series 24Page: 34WILSON TOOL - MT6-24Tooling:MultiMT Series 24Page: 34WILSON TOOL - MT6-24Tooling:MultiW Series 8/16 NPage: 41	
WILSON TOOL - MTX3RiTooling:Thick Turret - B Station W90LPage: 39WILSON TOOL - MT6-16Tooling:MultiMT Series 16Page: 34WILSON TOOL - MT6-24Tooling:MultiMT Series 24Page: 34WILSON TOOL - MT6-24Tooling:MultiMT Series 24Page: 34WILSON TOOL - MT6-24Tooling:MultiMT Series 24Page: 34WILSON TOOL - MT8iTooling:MultiW Series 8/16 NPage: 41	
Tooling:Thick Turret - B Station W90LPage: 39WILSON TOOL - MT6-16Tooling:MultiMT Series 16Page: 34WILSON TOOL - MT6-24Tooling:MultiMT Series 24Page: 34WILSON TOOL - MT8iTooling:MultiW Series 8/16 NPage: 41	
WILSON TOOL - MT6-16 Tooling: MultiMT Series 16 Page: 34 WILSON TOOL - MT6-24 Page: 34 Tooling: MultiMT Series 24 Page: 34 WILSON TOOL - MT8i Page: 41	
Tooling:MultiMT Series 16Page: 34WILSON TOOL - MT6-24Tooling:MultiMT Series 24Page: 34WILSON TOOL - MT8iTooling:MultiW Series 8/16 NPage: 41	
WILSON TOOL - MT6-24 Tooling: MultiMT Series 24 Page: 34 WILSON TOOL - MT8i Tooling: MultiW Series 8/16 N Page: 41	
Tooling:MultiMT Series 24Page: 34WILSON TOOL - MT8iTooling:MultiW Series 8/16 NPage: 41	
WILSON TOOL - MT8i Tooling: MultiW Series 8/16 N	
Tooling:MultiW Series 8/16 NPage: 41	
WILSON TOOL - MT8Ri	
Tooling:MultiW Series 8/16 NPage: 41	
WILSON TOOL - MTX8Ri	
Tooling:Thick Turret - A Station W90LPage: 39	
WILSON TOOL - MT8-24	
Tooling:MultiMT Series 24Page: 34	
WILSON TOOL - MT10-16	
Tooling:MultiMT Series 16Page: 34	
WILSON TOOL - MT12-8	
Tooling:MultiMT Series 8Page: 35	
WILSON TOOL - MT20i	
Tooling:MultiW Series 20/8 NPage: 41	
WILSON TOOL - MT20-8	
Tooling:MultiMT Series 8Page: 35	
WILSON TOOL - MT24-8	
Tooling:MultiMT Series 8Page: 35	
WILSON TOOL - 8 Stations Multi-Tool for Nisshinbo Punch Presses	
MultiW Series 8/16 (Old Design) Page: 41	
Tooling: MultiW Series 8/16 N (New Design) Page: 41	

TÄGLICH AKTUALISIERTE LAGERLISTE UNTER www.hesse-maschinen.com

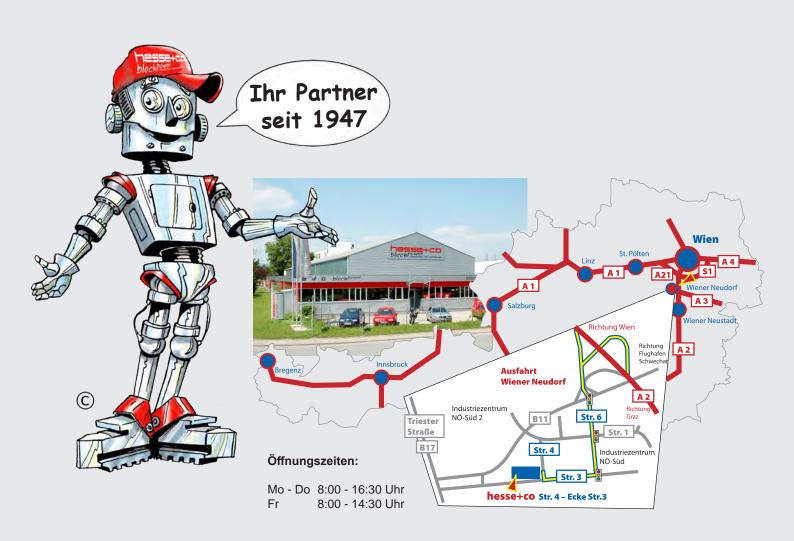
Vertrauen Sie auf über 70 Jahre Erfahrung!

Die Firma HESSE+CO wurde 1947 als Hersteller von Blechbearbeitungsmaschinen gegründet. Seit 1980 sind wir auf den Handel mit neuen sowie gebrauchten Blechbearbeitungs- und Werkzeugmaschinen spezialisiert. Wir haben ständig etwa 300 Maschinen in unserer 2.000 m² großen Ausstellungshalle, die nur 20 Minuten vom internationalen Flughafen Wien entfernt ist.

Trust in more than 70 years of experience!

HESSE+CO was established in 1947 as a manufacturer of sheet metal working machines. Since 1980 we are specialized in dealing with new and second hand sheet metal processing machines and machine tools. We always have approximately 300 machines available in our 2.000 m² showroom, which is located only 20 minutes from the Vienna International Airport, waiting for your inspection.

www.hesse-maschinen.com



HESSE+CO Maschinenfabrik GmbH Industriezentrum NÖ-Süd Straße 4 - Objekt 8 A-2351 Wiener Neudorf AUSTRIA



Tel.: +43/2236/638 70-0 Fax: +43/2236/636 62 office@hesse-maschinen.com www.hesse-maschinen.com www.blechpower.com

Technische Änderungen, Irrtum und Druckfehler vorbehalten. Gültig bis auf Widerruf.