



As a total supplier for sheet metal manufacturing with almost 70 years of experience, Durma understands and recognizes the chal-lenges, requirements and expectations of the industry. We strive to satisfy the ever higher demands of our customers by continuously improving our products and processes while researching and implementing the latest technologies

In our three production plants with a total of 150.000 m², we dedicate 1,000 employees to delivering high quality manufacturing solutions at the best performance-to-price ratio in the market.



PRODUCTION IS NORE EFFECTIVE NOW

From the innovations developed at our Research & Development Center to the technical support given by our worldwide distributors, we all have one common mission: to be your preferred partner.

Durmazlar offers it's machines to the world markets under the Durma brand.





High technology, modern production lines



3 High quality machines designed in R&D Centre

Z Top quality components



PBF Series Press Brakes

Customer-oriented

We designed an excellent machine for our clients who do not need high stroke and work in three shifts. We support you with low investment costs, efficient, precise, minimum maintenance costs.

PBF series serves your company and advances your production standards.



Production is More Effective Now.

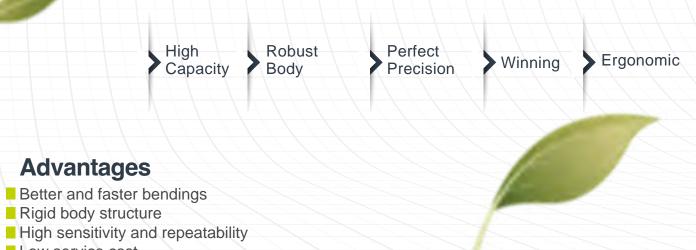
4

The "Magic Touch" for your company

- Fast, productive and perfect bendings
- High efficiency
- Low energy consumption

Perfectly equipped for precise bendings and economic solutions

Developed by the expertise of R&D Center engineers of DURMAZLAR PBF Hydraulic Press Brake will strenghten your business with innovative solutions.




- Low service cost
- Hi-tech equipment
- Increases the value of your company
- Reliable brand









General Specifications

High sensitivity, Stress relieved steel construction body, long life Mono Block Frame

- DURMA designed and copyrighted guiding system
- Ball Screw and linear guide integrated perfect back gauge system
- Durable, long life and sensitive bending capable special hardened top tools
- Suitable for segmented tools special and fast tool holding system
- Sensitive solutions at long and deep bending
- High accuracy linear scales
- CE safety standards
- Environment friendly, efficient and perfect bending combinations

STRONG BACK GAUGE SYSTEM

- Precise
- Reliable
- Strong
- Fast and high precision
- Reliable process
- Adjustable from each point
- Crash-proof
- Maintanance free




Why DURMA Back Gauge ?

Most important feature to achieve perfect bending is the stability and the design of the back gauge, which allows an impeccable and correct product to be produced.

The high speed **ballscrew** back gauge system movement is also supported with **double linear guides**, which helps the back gauge achieve long life, greater sensitivity and strengthens against any collisions.

Special designed finger blocks with steps to achieve maximum stability can also be supplied for every kind of bending solution.



Standard back gauge X=500 Back gauge system with: motorized & linear guide & ballscrew R manual adjustment

TOOL HOLDERS AND TOOLS

Bending performance is increased with high European clamping system and easiness to use. Narrow table for Z bending (a press brake operation that makes two equal and opposite bend) and table designed for European style tool holder.

DURMA is your solution partner with various tool options.



Clamping System



European Type Bottom Tool (4V Die)



Release Clamping

7




DURMA Multi V Bottom Tool

SAFE AND ACCURATE BENDS WITH TOP QUALITY EQUIPMENTS

Crowning System

Manual or CNC-controlled motorized crowning system simplifies bending, by adjusting each point of the bending parts to acquire straight bends. The need for shimming is eliminated.



CNC Crowning System

Linear Guide Front Sheet Supports

Rugged support arms with tilting stops are mounted on a linear guide rail system. this allows 'finger-tip' lateral adjustment as required by the bend length of the part. They are also equipped with side gauges for the fast, easy and accurate feeding of small or large parts.



Our machines are designed in accordance with CE-Norms to ensure your safety with hydraulic, electric, appropriate height covers and laser light curtains. CE safety in tandem machines are also provided with light barriers.

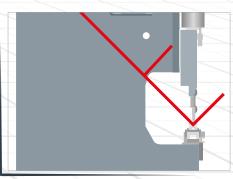




CE Laser Safety System

Stable Top Beam Movement

By using long and planar guiding surfaces, all the disadvantages of point guiding are eliminated 100% free bending space: Guiding system that eliminates bending between frame has been moved to the outside of the frame.



90 Degree Endless Bend



DURMA Touch

DT10 Control Unit



Everything is Under Control With User-Friedly Interface...

Create profile with touch screen

Online service via internet connection

Diagnostic mode

~

Ē

Easy programming page

Automatic bend calculation and listing



- Automatic bend listing Archiving your bendings Easy bend functioning 2D color graphics display and multiple simulation Linux operating system D-Bend offline software
- Tandem compatible
- Multiple language options
- Ergonomic panel design
- USB port, back-up 10 "TFT color touch screen

All the solutions are a click away with the DT10

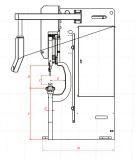
Alarm Help Screen

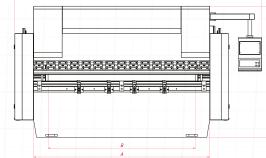
Alarm help screen is finding a solution for the operator step by step. This module makes the operator's life easier with rapid solutions.



D-Bend offline software

D-Bend Offline software allows you to simulate your bendings at your desk in your office. You can create your tools. It provides the opportunity to make new programs without interrupting production. In addition to the errors that occur when you start your process yet you will find the opportunity to pre-intervention. D-Bend verifies your unfoldment. Creates verified part drawings for laser, punch, and plasma machines.





PBF Series Technical Details

			PBF 1030	PBF 2560	PBF 30120	PBF 30200	PBF 40160
Bending Force	Ton		30	60	120	200	160
Bending Length	mm	А	1050	2550	3050	3050	4050
Distance Between Columns	mm	В	850	2150	2550	2550	3600
Stroke	mm	С	160	160	180	210	200
Daylight	mm	D	390	350	375	445	430
Throat Depth	mm	Е	250	250	250	250	300
Y Axes Rapid Speed	mm/sec		200	120	100	100	160
Y Axes Working Speed	mm/sec		10	9	9	7	10
Y Axes Return Speed	mm/sec		130	70	77	73	140
Table Height	mm	F	835	813	878	858	858
Table Width	mm	G	104	104	104	104	104
X Axes Working Speed	mm/sec		250	250	250	250	250
X Axes Travel	mm		400	620	620	620	620
Motor Power	kW		5.5	5,5	11	15	15
Length	mm	L	2470	3250	3750	3750	4850
Width	mm	W	1250	1200	1230	1390	1900
Height	mm	Н	2245	2350	2400	2500	2610
Weight Approx.	kg		3250	4250	5900	8160	10500

STANDARD & OPTIONAL EQUIPMENT

Standard Equipment

Y1, Y2, X - 3 Axis F. AKAS FPBS Safety system without CE Manuel crowning (Include PBF 30120, PBF 30200, PBF 40160) Control Unit - DT 10 Touch screen 2D graphic (Remote Control) X=500 Back gauge system with: motorized & linear guide & ballscrew European clamping system European clamping system top tool European style bottom tool holder Support arms with T-Slot Safety side covers (Non CE) World known electrical equipment

Optional Equipment

Control Unit DT 15 Manual F.AKAS II M FPSC-B-C (Safety PLC) with CE Motorised crowning system (available for PBF 2560 - 30120 - 30200 - 40160) D-Bend offline software (3D importer) Bottom tool DURMA Multi V European style bottom tool Quick release clamping Additional finger blocks Additional support arms with T-Slot Oil coolant / oil heater Overseas special packing

FAST ON SERVICE AND SPARE PARTS

DURMA provides the best level of service and spare parts with qualified personnel and spare parts in stock. Our experienced and professional service personnel are always ready at your service. Our professional training and application enriched courses will give you an advantage to use our machinery.



TÄGLICH AKTUALISIERTE LAGERLISTE UNTER www.hesse-maschinen.com

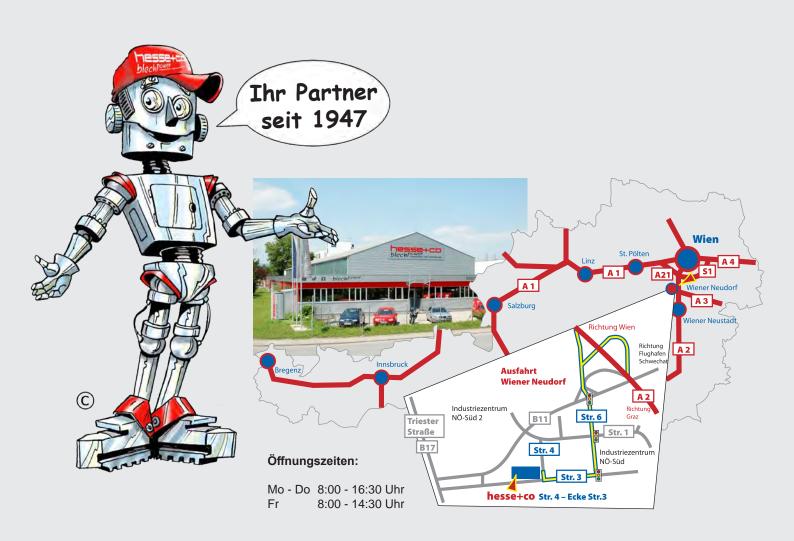
Vertrauen Sie auf über 70 Jahre Erfahrung!

Die Firma HESSE+CO wurde 1947 als Hersteller von Blechbearbeitungsmaschinen gegründet. Seit 1980 sind wir auf den Handel mit neuen sowie gebrauchten Blechbearbeitungs- und Werkzeugmaschinen spezialisiert. Wir haben ständig etwa 300 Maschinen in unserer 2.000 m² großen Ausstellungshalle, die nur 20 Minuten vom internationalen Flughafen Wien entfernt ist.

Trust in more than 70 years of experience!

HESSE+CO was established in 1947 as a manufacturer of sheet metal working machines. Since 1980 we are specialized in dealing with new and second hand sheet metal processing machines and machine tools. We always have approximately 300 machines available in our 2.000 m² showroom, which is located only 20 minutes from the Vienna International Airport, waiting for your inspection.

www.hesse-maschinen.com



HESSE+CO Maschinenfabrik GmbH Industriezentrum NÖ-Süd Straße 4 - Objekt 8 A-2351 Wiener Neudorf AUSTRIA



Tel.: +43/2236/638 70-0 Fax: +43/2236/636 62 office@hesse-maschinen.com www.hesse-maschinen.com www.blechpower.com

Technische Änderungen, Irrtum und Druckfehler vorbehalten. Gültig bis auf Widerruf.